

# Creation of a software platform database for process monitoring and diagnosis of wastewater treatment plants

A. Kellouche<sup>1,2</sup>, C. Abdelbaki<sup>2\*</sup>, M.K. Mihoubi<sup>3</sup>

 <sup>1</sup> National Office of Sanitation, Chlef -Algeria
 <sup>2</sup> EOLE laboratory, Faculty of Technology University of Tlemcen, Tlemcen. Algeria.
 <sup>3</sup> National Higher school of Hydraulics, Blida Algeria

ARTICLE INFO	ABSTRACT/RESUME
Article History :	Abstract: This paper aims to present a new software platform
Received : 24/12/2021 Accepted : 08/05/2022	developed for process monitoring and diagnosis of a domestic wastewater treatment plant. The software platform is a Firebird server installed on a corporate intranet with multi-users having different
Key Words:	access rights. The objectives of the development of this platform are to
Database; Sanitation;	control emissions and protect the environment, as well as to economically manage and optimally operate wastewater treatment
Wastewater treatment plant;	plants in a sustainable way by reducing the operating cost and optimizing the operation of treatment plants and pumping stations. The
Management.	wastewater treatment plant of Chlef was chosen to illustrate the results.

## I. Introduction

The management of wastewater treatment plants through performance, process monitoring, and diagnosis has become crucial [1] [2] [3] [4]. Treatment plants, for example, have to take into account both cost management and government regulations. Furthermore, when treated water is produced, likely variations in water quality must be identified as soon as possible. Also, the vast quantity of measurement data generated means that advanced tools for checking, analysis, and control are necessary. Consequently, it is essential to ensure that a monitoring system is available that can handle all information in a simple, user-friendly, and supple way. Research has been conducted to develop models, tools, and new applications to address these issues. Berthouex [5] for instance emphasized the importance of databases in the operation of wastewater; Serra et al. [6] [7] focused on the development of a real-time expert system, called DEPUR, for the management of wastewater treatment plants. Punal et al. [8] developed an expert system for monitoring and diagnosis of treatment plants (anaerobic), Gibert et al. [9] have developed an intelligent analysis of data for management system knowledge in environmental databases. Different new software tools have been developed such as the ones by Vasiloglou [10] Liukkonen [4] and Kellouche and Abdelbaki [3]. Longnecker [11]

developed databases and tools to facilitate the analysis of large datasets resulting from the study of small molecules, or 'metabolites', that are the end products of biological processes. Current technology and modern techniques allow for storing, archiving, centralizing, and securing access to data.

The aim of the current research was the design of a new software platform called GEXPLOITE for process monitoring and diagnosis of a domestic wastewater treatment plant. the platform has to be accessible from several positions as intranet, internet without posing difficulties, keep traceability and historical events, eliminate redundant data, answer queries with current and future record time and be capable of supporting the new objects that may arise over time. The platform was designed to respond to any request made by any participant a system that is both, centralized, reliable, and powerful is essential.

## **II. Presentation of the GEXPLOITE Platform**

GEXPLOITE is a developed platform based on daily and monthly operating reports of three units within the National Office for Sanitation of Chlef. The canvas of operation and other information sources connected to the operation as a restricted meaning related to the management and operation of wastewater, therefore it is used for storing various data and thematic information extraction. Figure 1 shows the general architecture of the GEXPLOITE platform. All data are organized and structured based on a theme by theme (i.e. town, center, sewage,

energy, etc.). This organization facilitates the operation of the platform.

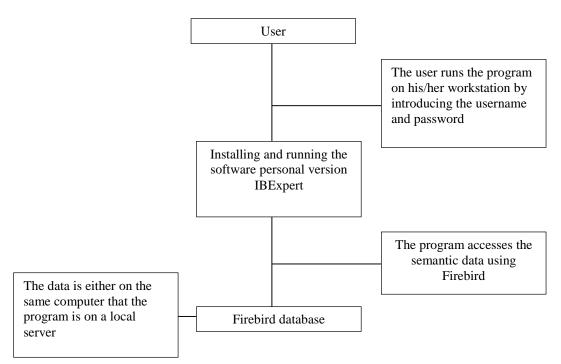


Figure 1. Architecture of the GEXPLOITE platform

# **III.** Adopted approach for the implementation of the software platform

Modeling requires establishing functional relationships between the data as accurately as possible. Figure 2 shows a conceptual data model that maps the reality, without redundancy, entities to be included in the database, their properties, and their relationships. The conceptual data model to define the types of data items defining the attributes, they made will consolidate the attributes to describe the entities and associations from the real world and possibly the rules to be followed by data during their cycle life. Figure 2 shows the conceptual data model illustrating the relationships between the different classes and the interactions between classes of objects.

The GEXPLOITE platform database is easily accessible, only a name and a password for access are needed. Once connected, the user can do all kinds

of tasks according to the profile that has been provided. Three profiles were defined for access to the operational database. Table 1 shows the information rights of each of the predetermined profiles for the GEXPLOITE database. The operating GEXPLOITE platform database consists of tables, views, and stored procedures (SP). Figure 3 shows the launcher window of the database.

The administration of the platform database is a real protection against any kind of false manipulation. It relates to both the management of objects (tables, views, etc.) and users. The administrator of the database and the sole authority to create or delete objects and users. He also created the role of rights to use the database, ranging from a simple consultation to full control of the database. This procedure protects the GEXPLOITE platform database and makes it inaccessible without predetermined rights by the administrator.



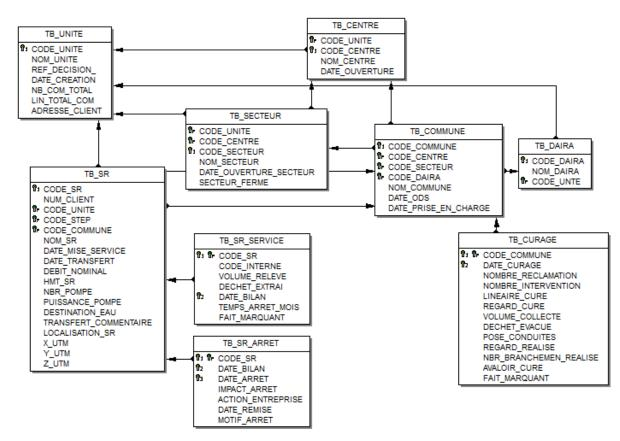


Figure 2. The conceptual data model

Table I. Different access rights

Object	Table			View		Stored Procedure				
	Insertion		Modification		Modification		Execution	Modification		Execution
Profile	msertion	Structure	Data	Consultation	$\mathbf{P}^1$	NP <sup>2</sup>	Execution	Р	NP	Execution
Administrator	*	*	*	*	*	*	*	*	*	*
Update <sup>3</sup>	*		*	*	*		*	*		*
Consultant				*			*			*

<sup>&</sup>lt;sup>1</sup>Owner profile creation profile views or stored procedures

<sup>&</sup>lt;sup>2</sup>Profile non proprietary, unable to make changes

<sup>&</sup>lt;sup>3</sup>Updating profile

#### A. Kellouche and al



Figure 3. Presentation of the GEXPLOITE platform database

# IV.Description of the Chlef wastewater treatment plant

Covering an area of approximately 9 ha, the Chlef wastewater treatment plant is located on the north

side of Chlef city (figure 4), it has been functional since 2006.

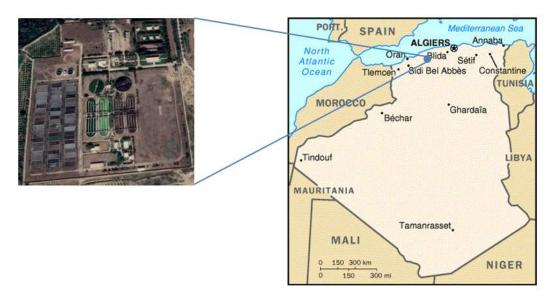


Figure 4. Location of the wastewater treatment plant

The treatment plant was designed to treat the municipal wastewater with a daily volume of  $36\ 405\ m^3$  of wastewater to domestic dominance by activated sludge process with low load and prolonged aeration.

The wastewater treatment plant consists of preliminary and secondary treatment systems. After a series of pre-treatment, wastewater is admitted directly into the aeration tanks for biological treatment. The operation of an aeration basin is



anaerobic/aerobic. After degradation of the carbonaceous and nitrogenous pollution, wastewater is directed to a clarifier for solid–liquid separation. The clarified water from the clarifier is directly released into the Oued Chellif [12, 13].

#### V.Results & discussion

Stored procedures were performed to respond to many types of queries. The procedures were grouped by type of canvas: daily, monthly, quarterly, and annual. Stored procedures to meet monthly canvas are the most common in the GEXPLOITE platform database. These procedures meet monthly operating data. They can be extracted from one or more tables and behaved nested queries and formulas. Figures 5 and 6 show examples of the stored procedure" **AUTO\_SURVEILLANCE** " of the WWTP of Chlef.

#### Example 1: SP\_AUTO\_SURVEILLANCE

The purpose of this procedure is the determination the parameters of monitoring in the WWTP. To be performed, it needs three parameters (Figure 5); the name of the WWTP, the start date, and the end date of the reporting period.

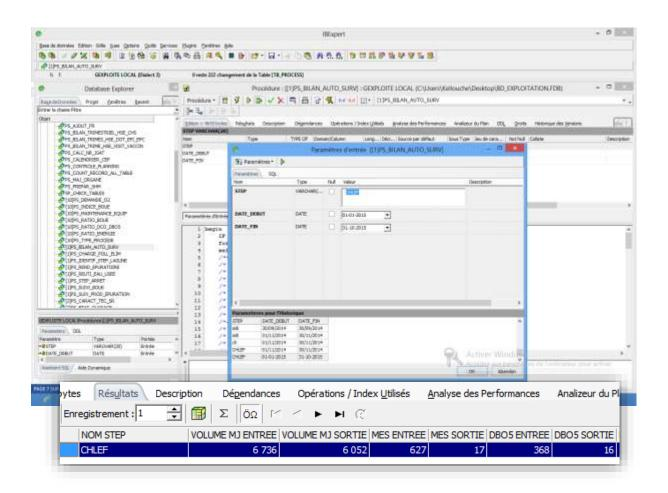


Figure 5. SP\_AUTO\_SURVEILLANCE-Data entry

parameters of the WWTP of Chlef. - 0 dEpert 10%. 7. 37 GEOFLOTTE LOCAL (De Il reste 222 changement de la Table (TB, PROCESS) ict ID 100 Procedure: [TIPS BLAN AUTO Database Explorer . SURVIS-GENELENTELDICAL entres Projet Senitrus Recent O'IS, ADAT JR. O'IS, BLAN, TRINSTREL HE, D'S O'IS, BLAN, TRINSTREL HE, DOT JRI, JRC O'IS, BLAN, TRINST, HE, JUST, WOLH Operation of the local data Busine des Perlla **DD** des (galants L B & Despitement D 3 1 1 00 ··· ..... 1.0 VOLUME HO BYTREE YOLLIME HU SOR TEL MES BYTREE WES SORTEE DOOS BYTR 100-15702 IF 1914 DON'TE MIX DVTRO NT B 00 ALL TABLE LORGANE NAR, SHH DK, TABLES NTERMENT POUR 10,50.8 **Decis** CATE in the Ade Dinemia.e er de la faille - Sue de la Portes - Depresator des Depresas 8.6.9.1 a.

Figure 6. Monitoring Parameters of the Chlef WWTP

# Example 2: SP\_RENDEMENT\_EPURATOIRE

Figure 6 shows an example of monitoring

The purpose of this stored procedure is to calculate purification yields for the WWTP. For the execution of this stored procedure, the name of the WWTP, the start date, and the end date of the reporting period are introduced. The example taken is the month of October 2015 (Figure 7).

0	IlExpert	- 0 000
See de dorretes Editors Lotte gant getters gatte gentes 5	500 Creation 500 10日(本文 単分)(21・日・日)10日本代表 15日前部15日第15日第15日)	
CONTRACTOR AND THE CONTRACTOR		
h 1 GEOFLOTTE LOCAL (Dallect II)	Il rede 222 changement de la Table (TR_PROCESS)	
Database Explorer		PLOITATION FOB
Bage to Duration Projet Benforer Becent and Pro	mocedure * 🗇 🖓 🕨 🗸 🗮 🛱 😚 🤻 🛶 🛶 🔄 * (1395_8060_694847086	
Criter is charse fifty	2. P 23	
Post	(2004) (1735) Niejlin Swyne Stjedates Oelsten (2004) Ste Jose in Feference Autor Grin (2), N 308 MARCHARMO	A C. A. D TO SE P & W & S
PRI JELAN (TRUNK), HIE JELT (NOCH PRI JELAN (TRUK), HEL JELT (NOCH PRI JELAN (TRUK), HEL JELT (NOCH	n, pro- lante, pour 👌 Paranamae, d'années ((1955, SEND), EPURATORIE) - 🗆 🛄	
PR_CALENDER_CHP	Internet Second	
PS_COUNT_SECORD_AU_TABLE	Payment IQ.	
APPE, MAIL, ORIGANE APPE, MORPAN, SHER		_
#30000,TMLES (0)95,DMM0E,02 (0)95,DMM0E,02	R_STIP VARCHAGE []	
CODE INSTITUTION OF DESCRIPTION OF DESCRIPTIONO OF DESCRIPTONO OF DESCRIPANO OF DESCRIPTONO OF DESCRIPTONO OF DESCRIPTONO OF DESCRIPTONO	DATE, DEBUT DATE	
BUD STOLE	The second se	
TRANK CONTRACTOR		•
OLDES_TIPE_RECORDE OLDES_TIPE_RECORDE	Ferministra (Cn.	
A cost control tool to be		10
N_STEP	VARCHAR(	
DATE_DEBUT	DATE 01-10-2015	
DATE_FIN	DATE 31-10-2015	-
PAGE 7 SUP 12 JANS METS IN ANGLAS & WID-INSU		
	1. 9 🗐 🖉	1136E # 3 194 - 801

Figure 7. SP\_RENDEMENT\_EPURATOIRE-Data entry



Figure 8 shows the output results for treatment efficiency of wastewater treatment plant for the month of October 2015.

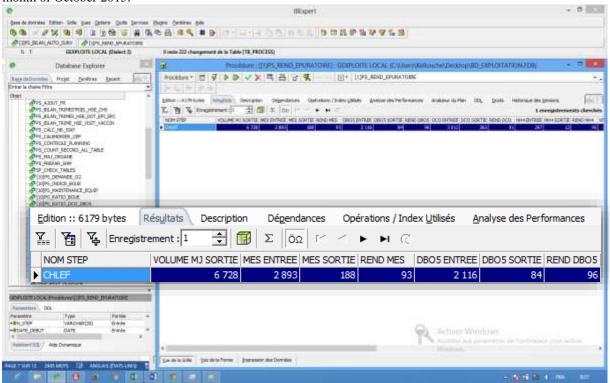


Figure 8. Display of treatment efficiency- Output Results

## Example 3: SP\_RAT\_RESEAU

This stored procedure allows for data relating to the operation of sewerage systems per unit. For the

execution of this stored procedure, the details needed are: the start date and the date of the end of the reporting period (Figure 9).

•		18	bort			-	4 303
gene de montaine futtion lartie pars úprisone gantes genere							
99 / / X 9 9 11 10 9 5 4	the second se	1 - Q - C - M - 1	5.载 日田田伊山5	1923			
\$104245 MARCON \$104246 MANOR							
35 11 GENROTT LOCK, Duker 3	Breats 222 chingement de						and the second
Database Explores			RESEAUL GOIPLOTT LOG		inDesempted_COPLOTATI	ON/DEI +	-
Bage Bellwooten Proper fpellten Bauer bin	the second se	マンガロから	· · · · · · · · · · · · · · · · · · ·	onT_RESEAS			
Entry is chains filtre	1 1.1 1 1 1 1						
Oteri Siss Jonn's JTD LAUAE Siss Jon (Standore	BARY, DEBUT LATE	ele Desciption Departments	Codratives (Today 2004) A	nativas das Pacificananses	Andrew Ar New COL, Drew	Material de Jonana	ate)
210% REUT 540 URE:		THE THE P	william ling	Barris per alfine	offee Southies, I lasted	1990 - 19900 - 19900 - 1990 - 1990 - 1990 - 1990 - 1990 - 1990 - 1990 -	(Drangen)
105,570,44ET	1475,2551	Pe	undtiet d'aname ((1975.3	AT, RESEALL	-		
TON NOT A CONTRACT OF A CONTRA		niter b					
25% LOWACT JTC 5%	4 million and a second						
CONCENTRATION (CONCENTRAL)	Fearing the ter	time 1	ted stew		Description		
\$ 104 Line Mental In	11 BATE D	and only			11 CO.		
<ul> <li>Alas Coper Territory</li> <li>Alas Coper Territory</li> </ul>	22 8417,5	190 B	1 h-#-20 *				
A Here Jennes Januar Jan	54. 25						
<ul> <li>Here years som a jamme</li> </ul>	0.34						
THE PLAN AND THE	DATE DE	ант	DATE	E 🗆 E	01.10.0015		10
POPE REPORT OF CONTRACT			PAIL		01-10-2015	-	
47 1995, 249 124, 149 190, 249 190 1995, 00710, 2495 1							H
1905_64710_58 1905_64710_570	DATE FIN		DATE		31-10-2015		
ADDS RAT ER SA					51-10-2015	· ·	
\$1505,547,549,5100,96 \$1005,547,559,510,91	in the second second						
THE AND TRADE A	• • • •				- P.		
	10.10	tern pasar Thiosophysic					
CONTRACTOR POSSAGE (000,000,000,000,000,000,000,000,000,00	50 0475.000 61 0460001				1		
Paurers Day Dress	a 50 ALB1/200						
-Board Date Date	50 0141-00			0	110 B. C.		
1 × 200000 00000 00000 00000 00000 00000 0000	* (* C1-D-000	1 21-00-2010		. 44	Activity Which	and the second proof of	
www.mintdo// Ade Dynamical	2011 C			1	me Mandar		
				17			
HALL DE	and the second s			_			_
1 TO 10 10 10 10 10						A DOUBLE A DOUBLE	

Figure 9. Data Entry SP\_RAT\_RESEAU

Figure 10 shows the operating parameters for sanitation networks operated by the National

Sanitation Office, Chlef area for the month of October 2015.

TUPS BLAN, AND JUNI (TUPS , RIND , PUR 32, 11 GD/PLOTE LOCAL (Darket		F80/1555			
	The second	dure: 196PS WAT RESEAUL OF XHIOTE LOCAL 40	The second s	TATAL CTUR	-
Distaiciese Explorer			111111	chunerum	
lage de Donnelles - Projet - Genérous - Bacent	Jacobie Cyby	VABO V	1107.		
81 	Liber → 11715ytes (intradion), Seer χ_ γ γ ζ (tragetrasset) 1 − 2	the second se	Alex Per Permanues analases du Plan (DL, Dr. Basede, Totte, Indendues, cuest (Vocume, condicit (CL) (2023)	l energisterne T	sits denthis
<ul> <li>British Technology</li> <li>British Technolog</li></ul>					_
tion :: 5171 bytes Résultat	1 🕄 🔝 Σ ΙοΩ Γ	< > > < < > < < > < < > < < > < < < < <		Analizeur du Plan	
tion :: 5171 bytes Résultat Table Compresser Internet Résultat Résultat COMMUNE COMMUNES			JNES LINEAIRE_TOTAL LINE		UME_COLLECTE
tion :: 5171 bytes Résultat Tion :: 5171 bytes Résultat Tion :: Communities Communities Communities Communities IN DEFLA	1 式 📅 Σ ΙοΩ Γ TOTALE_EXISTANTES LINEAIRE 36	I I I I I I I I I I I I I I I I I I I	JNES LINEAIRE_TOTAL LINE	AIRE_CURE VOLU	UME_COLLECTE 2 869 112
ition :: 5171 bytes Résultai			JNES LINEAIRE_TOTAL LINE		UME_COLLECTE

Figure 10. Display of operating parameters for sanitation networks – Output Results

## Example 4 : SP\_PRIX\_REV\_M3\_EPURE

The purpose of this procedure is the price calculation of the cost of the cubic meter of the treated water in WWTP. To be performed, it needs three parameters (Figure 11); the name of the WWTP, the start date, and the end date of the reporting period.

5		HEspert		- 0
Same de dorreiten Editorn liefe gunt Optierer Outle Ser	Contraction of the second s			
20 X 9 4 1 7 5 2 1		一一门弯 直在在 自由品牌指导发展	3	
CUPS BLAN, AND JURY OF UPS ADD (PLANTER IN 52 GORLOTE LOCAL Elevent IN	and the second se			
38 S2 GDPLOITE LOCAL (Swiled 3)	Il reste 222 changement de la Table [1	e Processi		
Database Explorer	Procedu	KE : [[5]PS_PRUREY_M3_EPURET: GEOPLOITE LOCAL (C	3/Users/Kellouche/Desktop/BD_EXPLOITATION/FDB)	• E
Regerts Donates Projet Sendows Escent	mil Procedure * 🖻 🖌 🕨	···· ··· · ··· - ··· - ··· - ··· · ··· - ·· ··· - ·· - ··· - ··· - ··· ··· ··· ··· - ·· ··· ··· ··· ···	IC_EVIE	1.5.4
Driver la chaine filtre	2 22 2 2 3			
THE STORE STORE STORE	· group at 12-6 layers . Description . 1	legendanses (Vervalans / Index Utlans gueiver des Performances	Andone duPler 101, 2016 Hillorge des grauns Car	and rates
And Basents Total	TRAIS_ENFLOITATION NUMERIETAS.J		second all apprendiction of the second	and the second s
BUTTER FRAIS EXPLOYING	ten Tox	TYPE OF Denven/Column Using OHL Sour Texe		*
APS_MARS_EXALO_STEP APS_MARS_EXALO_SENTRE	INCH JITTE	Parametros dontres (15)PS_PRC_REV_MO.	IPURI	
- CATAL ANTI TAK	PRAEL SON CITIENT WE Parametries +	5		
SPS REV REV NO. ALL	HONTINE FACTURE ( HONTINE ) 10			
BODYS MOJEY HOURS	PREN REVENCE MEN Plane	Tate PM Valey	Descrutor	
TIPS ANTIO CONTRA TSPS RATIO SR	e MARTINE R SAETE	VARCHARL		
(10°S, 04710, STB*	Parameteres d'Ent			
01,410,417,007,100,000 01,4112,010,5112,007	34 0	and the second s		
THE ANT OF STEP PE	33	texal 🗌 jit to stift 📑		
A SPN JULT JNESKA	36 DATE_FIN	DATE Divid-Jana 💌		
TIPS ARE STUTION STURATION	and the second second			_
OTHER ARE STATION PRESWOR	N_UNITE	VARCHAR(		
- POPS_AVALUE_COS_PH	-			
THPS JE_COMPENSATION_ENERGE				
- A HPS M. PARSA CONTINUE		: : :		
APS BE PACTURES RECUES	DATE_DEBUT	DATE 01-10-2015	<b>_</b>	
- POT JR. PERTURN STAL	DATE_DEDUT	DATE 01-10-2015	<b>•</b>	
Antro means mutan				····
CONCELLOCA PROMOVUSES INLING PLAN	DATE_FIN	DATE 31-10-2015	<b>•</b>	- E
Automatical and a second second property of the second sec				
Paraelite Partie	C+C#F 01.08.0			
WALCHER VIACOUT	DHEF OLIVAS			
+#DATE_DEBUT DATE 5WH	- 01.04.3 DHEF 01.04.3		Activer Window	
Automotive / Ade Dynamical	Contraction of the second		And the second s	prost sufficient
Contraction of the second seco			120 Aborden	
and an and a second sec			Demonstration and the second second	
	0		(a) (b) (b) (b) (b) (b) (b) (b) (b) (b) (b	

Figure 11. SP\_PRIX\_REV\_M3\_EPURE-Data entry



Figure 12 shows the cost of the treated cubic meter of the wastewater treatment plant of Chlef for the month of October 2015.

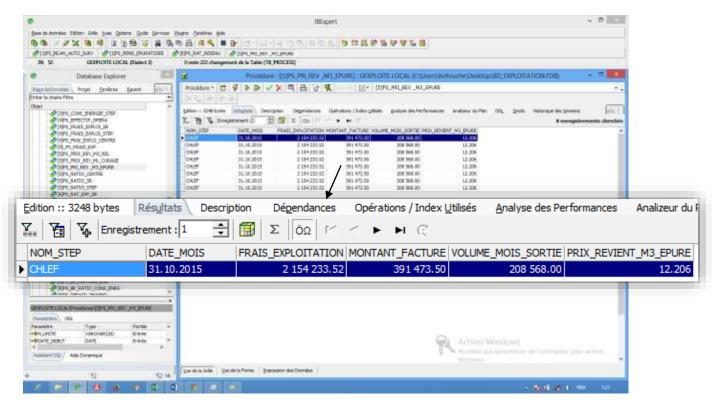


Figure 12. Viewing the cost of the cubic meter of treated wastewater from the treatment plant Chlef for the month of October 2015

The establishment of GEXPLOITE platform database and its validation are being completed; stored procedures made and defined entities, considerable time savings are realized. GEXPLOITE is an operating tool for the wastewater treatment plants, it helps to make the diagnosis of its infrastructure. The seizure, storage, and updating of data allow storing a history of operating problems useful for forecasts of interventions on the sewer network or wastewater treatment plants managed by the Chlef area.

The GEXPLOITE platform developed in this paper and the results obtained can be used not only for Chlef WWTP and its sewer network but also for other wastewater treatment plants and sewer networks to solve the urban sanitation problems. Several areas for improvement are underway to improve the analysis, synthesis, and decisionmaking.

#### VI. Concluding remarks

GEXPLOITE platform database was developed as a methodological tool for the management of

wastewater (sewerage network and treatment plant) that allows for:

- Establishing operating assessments and interpretation of performance.
- Assisting the operator in conducting operations and in improving and purifying energy performance.
- Preparing the operator to track and control facilities.
- Helping to provide solutions and/or suggestions for improvement.

This work is the first step in a comprehensive process that aims to develop management support techniques. Once finalized, the GEXPOITE database will enable users to:

- Help control emissions and protect the environment.
- Manage and optimally and sustainably exploit sanitation, reduce the operating cost of sewerage networks, reduce waterborne diseases (wrong connection) and optimize the operation of purification and pumping stations.

#### VII. References

- Bessedik, M.; Abdelbaki, C.; Badr, N.; Tiar, S.M.; Megnounif, A. Application of water quality indices for assessment of influent and effluent wastewater from wastewater treatment plant of Oran City, Algeria. *Desalination and Water Treatment* 236 (2021) 306-317.
- Sanayei, Y.; Chaibakhsh, N.; Chaibakhsh, A. ; Pendashteh, A. R. ; Ismail, N. ; Teng, T. T. Long-term prediction of biological wastewater treatment process behavior via wiener-laguerre network model. *International Journal of Chemical Engineering* (2014) https://doi.org/10.1155/2014/248450.
- Kellouche, A. ; Abdelbaki, C. DIAGNOSTEP : Outil pour le diagnostic des stations d'épuration à boues activées - Application à la STEP d'Ain Defla, Algérie. Systèmes Agricoles et Environnement 2 :1 (2018) 17-25.
- 4. Liukkonen, M.; Juntunen, P.; Laakso, I.; Hiltunen, Y. A software platform for process monitoring: Applications to water treatment. *Expert Systemswith Applications* 40 (2013) 2631-2639.
- Berthouex, P. Information Management for Wastewater Treatment. ISA transactions 31:1 (1992) 35-51.
- Serra, P.; Lafuente, J.; Moreno, R.; De Prada, C.; Poch, M. Development of a real time expert system for wastewater treatment plants control. *Control Engineering Practice* 1 :2 (1993) 329-335.
- Serra, P.; Sanchez, M.; Lafuente, J.; Cortis U.; Poch, M. DEPUR : A Knowledge-Based Tool for Wastewater

#### Please cite this Article as:

Treatment Plants. *Engineering Applications of Artificial Intelligence* 7 :1(1994) 23-30.

- Punal, A.; Roca, E.; Lema, J.M. An expert system for monitoring and diagnosis of anaerobic wastewater treatment plants: *Water Research* 36 (2002) 2656-2666.
- Gibert, K.; Sanchez-Marré, M.; Rodriguez-Roda, I. Gesconda: An intelligent data analysis system for knowledge discovery and management in environmental databases. *Environmental Modeling & Software* 21 (2006)115-120.
- Vasiloglou, V.; Lokkas, F.; Gravanis, G. New tool for wastewater treatment units location. *Desalination* 248 (2009) 1039 -1048
- Longnecker, K.; Futrelle, J.; Coburn, E.; Soule, M. C. K.; Kujawinski, E. B. Environmental metabolomics: Databases and tools for data analysis. *Marine Chemistry* 177 :2 (2015)366-373.
- Abdelbaki, C.; Boumediene, M.; Rekrak, A. Z.; Kellouche, A. Station d'épuration de Chlef : Performances épuratoires et rendements, 3<sup>rd</sup> *International Water Conference*, November 18 & 19, 2013, Algiers, Algeria
- Elmeddahi, Y.; Mahmoudi, H.; Issaadi, A.; Goosen, M. Analysis of treated wastewater and feasibility for reuse in irrigation : a case study from Chlef, Algeria. *Desalination and Water Treatment* 57 :12 (2016) 5222-5231.

Kellouche A., Abdelbaki C., Mihoubi M.K., Creation of a software platform database for process monitoring and diagnosis of wastewater treatment plants, *Algerian J. Env. Sc. Technology*, 9:3 (2023) 3203-3212